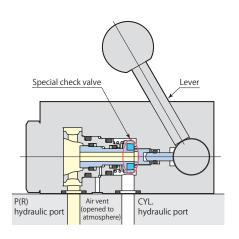


2-way valve model VHB



CYL. P(R)

Activates work clamps in one circuit individually by manual handling.

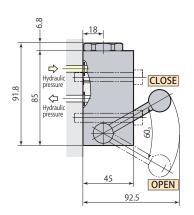
### **Specifications**

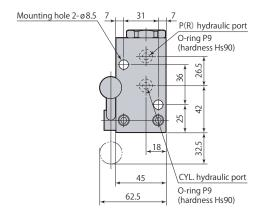
Model		VHB-HG	VHB-HT
Mounting, piping methods		Manifold mounting	Piping mounting
Pressure range	MPa	7–30	
Proof pressure	MPa	37.5	
Orifice area	mm²	15.9	
Operating temperature	℃	0–70	
Fluid used		General mineral based hydraulic oil (ISO-VG32 equivalent)	
Mass	kg	1.2	

<sup>●</sup> There is also a type that adopts fluorocarbon for seal sections where cutting fluid is applied, as a measure for the use of chlorine-based cutting fluid (this is not thermal resistant specification. Model designation VHB-H□-V).

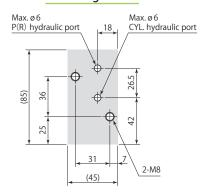
### Dimensions

## VHB-HG Manifold mounting \*No internal filter



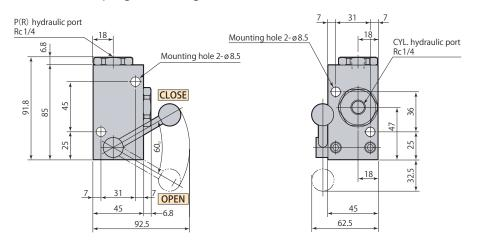


### Mounting details



For manifold piping, the mounting surface finish must be no rougher than Rz6.3 (ISO4287:1997).

# **VHB-HT** Piping mounting \*With internal filter (P & CYL. hydraulic ports)



Mounting screws are not included.