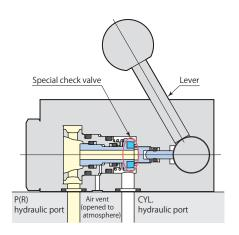
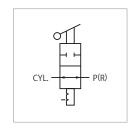


2-way valve model VHB





Activates work clamps in one circuit individually by manual handling.

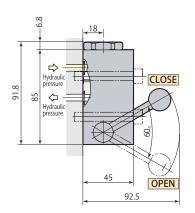
Specifications

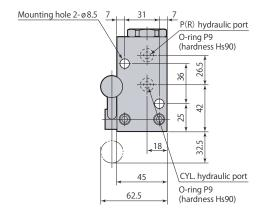
Model		VHB-LG	VHB-LT
Mounting, piping methods		Manifold mounting	Piping mounting
Pressure range	MPa	2–7	
Proof pressure	MPa	10.5	
Orifice area	mm²	15.9	
Operating temperature	℃	0–70	
Fluid used		General mineral based hydraulic oil (ISO-VG32 equivalent)	
Mass	kg	1.2	

[●] There is also a type that adopts fluorocarbon for seal sections where cutting fluid is applied, as a measure for the use of chlorine-based cutting fluid (this is not thermal resistant specification. Model designation VHB-L□-V).

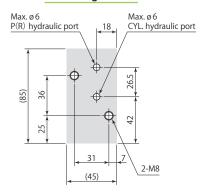
Dimensions

VHB-LG Manifold mounting *No internal filter



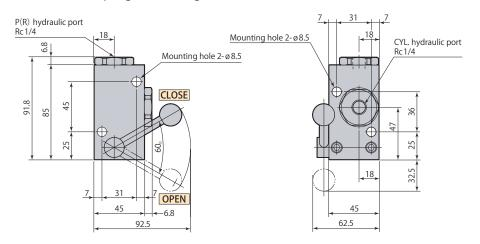


Mounting details



For manifold piping, the mounting surface finish must be no rougher than Rz6.3 (ISO4287:1997).

VHB-LT Piping mounting *With internal filter (P & CYL. hydraulic ports)



Mounting screws are not included.