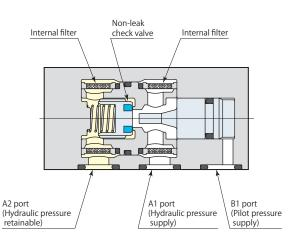
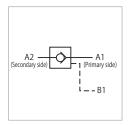


Pilot check valve model VCP





This is a non-leak pilot check valve, with which clamping circuit pressure can be retained over a long period of time after disengagement of hydraulic pressure source.

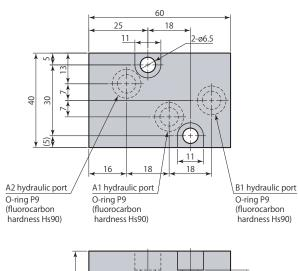
## Specifications

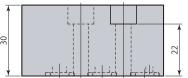
Model		VCP-LG
Mounting, piping methods		Manifold mounting
Pressure range	MPa	1–7
Proof pressure	MPa	10.5
Cracking pressure	MPa	0.019
Min. pilot pressure (open valve)	MPa	$0.01 + 0.24 \times A2$ hydraulic port (secondary side) pressure
Orifice area	$mm^2$	14.2
Operating temperature	$^{\circ}$	0–70
Fluid used		General mineral based hydraulic oil (ISO-VG32 equivalent)
Mass	kg	0.5

• Fluorocarbon has been adopted for seal sections where cutting fluid is applied, as a measure for the use of chlorine-based cutting fluid (this is not thermal resistant specification).

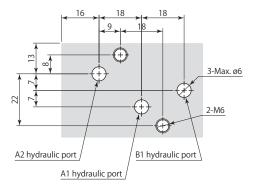
## **Dimensions**

## VCP-LG Manifold mounting \*With internal filter (A1 & A2 hydraulic ports)





## **Mounting details**



For manifold piping, the mounting surface finish must be no rougher than Rz6.3 (ISO4287:1997).

- Mounting screws are not included.
- This valve cannot be used in the circuit which pressure is applied to both of A1 and B1 port.